ATC-108 RS-232/RS-422/RS-485 Isolation Interface Converter User's Manual







1.0 General introduction:

ATC-108 Photoelectric Isolation Interface Converter is compatible with RS-232C, RS-422, RS-485 standards and capable of converting single end RS-232 signal into RS-422 or RS-485 signal of balanced . The built in photoelectric isolator can offer 3500V isolation voltage and the rapid Transient Voltage Suppressor (TVS) can effectively inhibit lightning and ESD, provide 600W lightning strike and surge protection power on each line and prevent lightning strike and common code interference. Connect PC, IPC, or portable computer via a DB9 female connector at RS-232 interface, and connect RS-422, RS-485 end via convenient 7-bit plug-in terminal. The RS-485 supports dual-line half duplex, namely, the only two lines of RS-485 shall both send and receive data. Handshake signal (e.g. RTS, Request To Send) usually controls the data direction. The inner circuit of ATC-108 Photoelectric Isolation Interface Converter can detect data direction and switch to control it automatically, conveniently to form a RS-485 network without any shake hand signal. This kind of RS-485 control is fully transparent and need no software amendment for the former working modes basing on RS-232.

ATC-108 Photoelectric Isolation Interface Converter can provide credible connection for point to point, point to multi-point communication. The point to multi-point allows connecting 32 RS-422 or RS-485 interface devices with data transmission speed of 0-115.2KBPS. The 3 power supply and data flow indication light can indicate malfunction. It supports communication modes including RS-232C to RS-422, RS-232 to RS-485 conversion.

2.0 Performance parameter:

2.1 Interface feature: interface is compatible with EIA/TIA RS-232C, RS-485/RS-422 standard

2.2 Electric interface: RS-232C interface DB9 Female connector

RS-422/RS-485 interface Male connector

2.3 Transmission media: twisted-pair cable or shielded cable

2.4 operation mode: asynchronous half or full duplex2.5 Signal indication: 3 signal indication lights indicate

TXD, RXD and PWR

2.6 Isolation: isolation voltage 3500VRMS 500VDC sequence

2.7 Transmission speed: 115.2K BPS to 1.2KM

38.4K BPS to 2.4KM

600 BPS to 5KM

2.8 Protecting grade: RS-232 interface+15KV ESD

Protection.

RS-422, RS-485 interface 600W lightning strike and surge protection on each line

2.9 Transmission distance: 0-5 kilometers

(115200-600BPS)

2.10 Size: 125mmx54mmx25mm

2.11 Working environment: -25° C to 70° C, 5% to 95%

relative humidity

3.0 Definition of connector and signal:

The Pin definition of RS-232 interface at DB9 Female

DB9 Female	RS-232
PIN2	TXD
PIN3	RXD
PIN5	GND

The pin definition of RS-422/48 at DB9 Male

DB9 Male	RS-422	RS-485
PIN1	T-	485-
PIN2	T+	485+
PIN3	R+	-
PIN4	R-	-
PIN5	Surge protection grounding	Surge protection grounding

4.0 Installation setup and application:

Please read the User's Manual carefully before installing ATC-108 Photoelectric Isolation Interface Converter.

Connect the communication cable of the product with RS-232C interface, power converter with +9V socket and RS-422/485 end with RS-422 or RS-485 device according to DB9 pin definition. Since the inner conversion of ATC-108 interface converter has adopted the self-adapting, the user need not change any setting when completing RS-232 to RS-422/485 conversion and can directly connect device according to RS-422/485 interface definition.

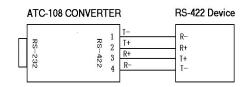
ATC-108 interface converter supports following 4 communication modes:

- 1. point to point/4 wire full duplex
- 2. point to multi-point/4 wire full duplex
- 3. point to point/dual-line half duplex
- 4. point to multi-point/ dual-line half duplex

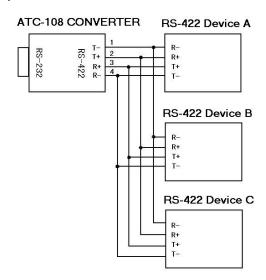
5.0 Sketch map for communication connection

RS-232 to RS-422 conversion

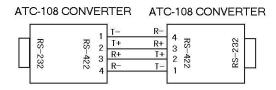
5.1 RS-232 to RS-422 point to point/4 wire full duplex



5.2 RS-232 to RS-422 point to multi-point/4 wire full duplex communication

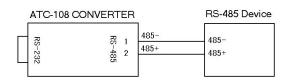


5.3 RS-422 full duplex between ATC-108 converters

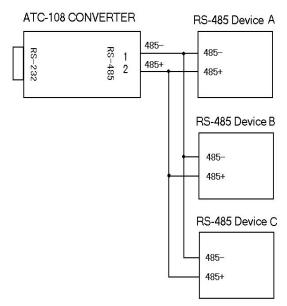


RS-232 to RS-485 conversion

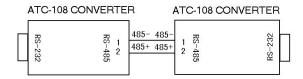
5.4 RS-232 to RS-485 point to point /dual-line half duplex



5.5 RS-232 to RS-485 point to multi- point /dual-line half



5.6 RS-485 half duplex between ATC-108 converters



6.0 Power and surge grounding protection:

6.1 External power supply:

ATC-108 Photoelectric Isolation Interface Converter can adopt the product's 9V power adapter for power supply or adopt power from other DC power or device.

6.2 Surge grounding protection:

Common interface converter has no large energy protector. The transient high voltage induced in interface data line tries to release energy to the ground wire via the minimum resistance route of the device and thus can easily cause damage to interface parts. ATC-108 Photoelectric Isolation Interface Converter can provide 600W lighting strike and surge protection power on each line. The rapid Transient Voltage Suppressor (TVS) can effectively inhibit lightning and ESD. ATC-108 interface converter DB9 pin PIN5 is designed for surge grounding protection. The user shall try to avoid hanging by credible grounding to ensure the safety of communication during operation

7.0 Trouble shooting:

7.1 Data transmission failure:

- A. Check to make sure the RS-232 interface is correctly connected
- B. Check to make sure the RS-422 interface is correctly connected
- C. Check to make sure the RS-485 interface is correctly

connected

- D. Check to make sure the power supply voltage and polarity are correct.
- E. Check to make sure the interface type of the device and interface converter is in the correct conversion mode

7.2 Data loss or error:

A. Check the consistency of the data speeds and formats at the both ends of the data communication device.